

GENERAL NOTES

- (A) GALVANIZED STEEL WOVEN WIRE MEETING THE REQUIREMENTS OF ASTM A-116 FOR NO. 11 FARM, DESIGN NO. 1047-6-11, CLASS III COATING OR GALVANIZED HIGH TENSILE STRENGTH STEEL WOVEN WIRE MEETING THE REQUIREMENTS OF ASTM A-116 FOR NO. 12½ FARM DESIGN, CLASS III COATING EXCEPT THAT THE TOP AND BOTTOM STRAND SHALL BE 10½ GAUGE AND THE YIELD STRENGTH SHALL BE EQUIVALENT TO NO. 11 FARM DESIGN 1047-6-11.
- (B) THE BARBED WIRE SHALL CONSIST OF 2 NO. 12½ GAUGE TWISTED STEEL LINE WIRES WITH NO. 14 GAUGE 4-POINT BARBS SPACED NOT MORE THAN 5 IN. APART. IT MAY BE EITHER GALVANIZED OR ALUMINUM COATED. THE GALVANIZED WIRE SHALL MEET THE REQUIREMENTS OF ASTM A-121, CHAIN LINK FENCE GRADE. AT THE OPTION OF THE CONTRACTOR, HIGH TENSILE STRENGTH WIRE WITH BARB SPACINGS AS DESIGNATED ABOVE, MAY BE USED. IF THE CONTRACTOR ELECTS TO FURNISH HIGH TENSILE STRENGTH WIRE, IT SHALL MEET THE REQUIREMENTS OF ASTM A-121, CHAIN LINK FENCE GRADE FOR THE RESPECTIVE WIRE SIZE.
- © USE EITHER ROUND POST AND ROUND BRACING OR SQUARE POST AND SQUARE
- (D) USE 1.5" LONG NO.9 GAUGE GALVANIZED STAPLES FOR TIMBER POSTS.
- (E) AT ABRUPT CHANGES IN GRADE OR ALIGNMENT STAPLE EVERY LINE WIRE. AT LINE POSTS STAPLE EVERY LINE WIRE IN THE TOP HALF AND ALTERNATE LINE WIRE IN THE BOTTOM HALF. SEE STAPLING DETAILS.
- (F) SEE STANDARD DRAWING S-FG-20 FOR DETAILS OF FENCING OVER DITCHES AND AT OTHER ABRUPT DEPRESSIONS.
- (G) SEE STANDARD SPECIFICATIONS, SUB-SECTION 707.05 REGARDING FURNISHING AND PLACING ADDITIONAL BRACED LINE POSTS WHERE TERRAIN IS IRREGULAR.
- (H) SEE S-F-10C FOR FENCING AT BRIDGES AND CULVERTS.
- (I) IF BARBED WIRE IS BEING USED FOR STOCK FENCE, IT IS TO BE FIVE STRAND BARBED WIRE AND THE TOP STRAND OF BARBED WIRE IS TO BE PLACED 54" ABOVE THE GROUND. THE BOTTOM STRAND OF BARBED WIRE IS TO BE PLACED NOT LESS THAN 6" ABOVE THE GROUND. THE NEXT TO THE BOTTOM STRAND OF BARBED WIRE IS TO BE PLACED NOT LESS THAN THAT 15" ABOVE THE GROUND. PAYMENT WILL BE MADE UNDER ITEM NO. 707-03.14, FIVE STRAND BARBED WIRE FENCE, PER LINEAR FOOT.
- (J) PAYMENT WILL BE MADE UNDER: ITEM NO. 707-03.01 STOCK FENCE PER LIN. FT. ITEM NO. 707-03.02 END, BRACED LINE, CORNER POST ASSEMBLY(STOCK FENCE) PER EACH

SIZE TYPE LINE POST 3½"

LENGTH (EDGE WIDTH) 3½" 7'-6" **BRACED LINE POST** 5" 8'-6" **CORNER POST END POST** TIMBER BRACE 3½" 3½" 7'-9"

FENCE POST DIMENSIONS

5.5" 4.5" END OF ROLL 3.5" 6" 6" 6" 6"

DETAIL OF FENCING ON CURVE

THE OUTSIDE OF THE POST ON THE CURVE SO THAT IT PULLS AGAINST THE FENCE

POSTS.

STRETCH FENCE

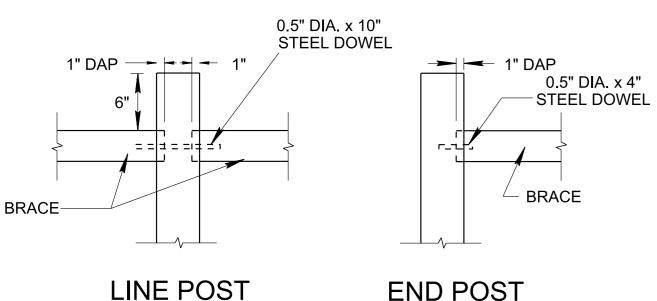
FROM END HAVING

LESS CURVATURE.

FARM FENCE WIRE DETAILS

AND FOR SPLICING TO THE NEXT ROLL.

THESE WIRES TO BE REMOVED



TIMBER BRACING DETAILS

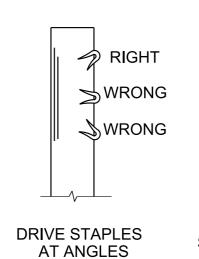
- POSTS

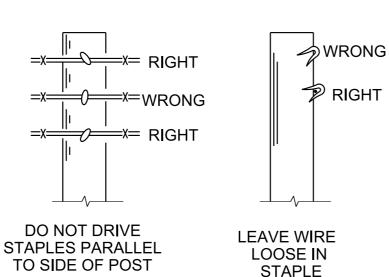
FENCE LINE

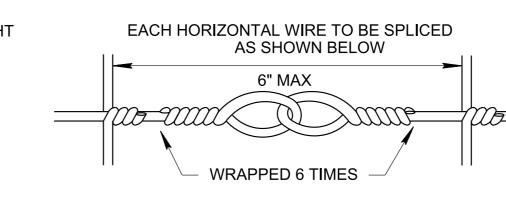
DIRECTION OF STRETCH

ANCHOR POST

END POST







STAPLING DETAILS

SPLICE DETAIL FOR FENCE

■ MINOR REVISION -- FHWA APPROVAL NOT REQUIRED. STATE OF TENNESSEE

DEPARTMENT OF

TRANSPORTATION

STANDARD **RIGHT-OF-WAY** STOCK FENCE WITH

TIMBER POSTS

S-F-10A